

# NORMAN Y. MINETA SAN JOSE INTERNATIONAL AIRPORT

Federal Aviation Administration (FAA) Overall Airport Concessionaire Disadvantage Business Enterprise (ACDBE) Goal-Setting Methodology

Fiscal Federal Years (FFY) 2021-2023 Goal Period

> Submitted in fulfillment of: Title 49 Code of Federal Regulations Part 26

Triennial ACDBE Goal Methodology for FFY 2021-2023

#### POLICY STATEMENT

#### Section 23.1, 23.23 Objectives/Policy Statement

The City of San José (City) has established an Airport Concession Disadvantaged Business Enterprise (ACDBE) Program for Norman Y. Mineta San José International Airport (Airport) in accordance with regulations of the U.S. Department of Transportation (DOT), 49 CFR Part 23. Norman Y. Mineta San José International Airport (Airport) is a primary airport and has received federal funds authorized for airport development after January 1988 (authorized under title 49 of the United States Code). The City has signed airport grant assurances that it will comply with Part 23.

It is the policy of the City to ensure that ACDBEs as defined in Part 23, have an equal opportunity to receive and participate in concession opportunities. It is also our policy:

- 1. To ensure nondiscrimination in the award and administration of opportunities for concessions by airports receiving DOT financial assistance;
- 2. To create a level playing field on which ACDBEs can compete fairly for opportunities for concessions;
- 3. To ensure that our ACDBE Program is narrowly tailored in accordance with applicable law;
- 4. To ensure that only firms that fully meet 49 CFR Part 23 eligibility standards are permitted to participate as ACDBEs at our airport;
- To help remove barriers to the participation of ACDBEs in opportunities for concessions at our airport; and
- 6. To provide appropriate flexibility to our airport in establishing and providing opportunities for ACDBEs.

Christopher Hickey, Director of the Office of Equality Assurance, has been designated as the ACDBE Liaison Officer (ACDBELO). In that capacity, Mr. Hickey is responsible for implementing all aspects of the ACDBE Program. Implementation of the ACDBE Program is accorded the same priority as compliance with all other legal obligations incurred by the City in its financial assistance agreements with the Department of Transportation.

The City has disseminated this policy statement to the San José City Council and all departments of the City. We have distributed this statement to ACDBE and non-ACDBE concessionaire communities in our area. This distribution is accomplished by posting our policy statement on the Airport's website at www.sic.org.

Jim Ortbal Deputy City Manager 9-17-20

Date



Cont	tents	
1 Ir	ntroduction	4
1.1	Market Area	4
2 A	CDBE GOAL METHODOLOGY FOR NON-CAR RENTAL CONCESSIONS FOR FFYs 2021-2023	4
2.1	Current Non-Car Rental Concessions	4
2.1	Step 1: Determination of the Base Figure	5
2.2	Step 2: Adjusting the Base Figure	7
Н	listorical Non-Car Rental ACDBE Participation	7
D	Disparity Studies	7
C	Other Considerations	7
2.3		
2.4	Race -Neutral Measures	8
3 A	ACDBE GOAL METHODOLOGY FOR CAR RENTAL CONCESSIONS FOR FFYs 2021-2023	8
3.1	Current Car Rental Concessionaires	8
3.2	Step 1: Determination of Base Figure	9
3.3	Step 2: Adjusting the Base Figure	10
Н	listorical ACDBE Participation	10
D	Disparity Studies	11
C	Other Considerations	11
3.4	ACDBE TRIENNIAL GOAL FOR CAR RENTAL CONCESSIONS FFY 2021-2023	11
3.5	Race -Neutral Measures	11
4 P	Public Participation	12
ATTAC	CHMENT 1: Website notification	13
ATTAC	CHMENT 2: Sample E-Blast	15
ATTAC	CHMENT 3: Consultative Process Summary	16
ATTAC	CHMENT 4: Webinar Presentation	18



#### INTRODUCTION

The Norman Y. Mineta San Jose International Airport (Airport), as a recipient of federal funds, is required under 49 Code of Federal Regulations (CFR) Part 23 to establish an Airport Concessionaire Disadvantaged Business Enterprise (ACDBE) program. Under these regulations, recipient airports are required to establish goals for ACDBE participation in airport concessionaire opportunities if concessionaire revenues annually exceed prescribed amounts. The goals are determined for a three (3) year period on a triennial basis. The following sections detail the methodologies used to determine ACDBE participation goals for car rental concessionaires and non-car rental concessionaires. The methodology for setting each goal includes a determination of a base figure, followed by an adjustment to that base figure, and recognition of several factors.

Due to the COVID-19 pandemic and transportation limitations, the Airport anticipates a decrease in passenger traffic and revenue. This adjustment has been incorporated into the analysis of both the non-car rental and car rental concessions.

#### 1.1 Market Area

The Airport's market area is the geographical area in which the substantial majority of firms which seek to do concessions business with the Airport and in which the firms receive a substantial majority of concessions related revenues are located. The Airport has defined their market area as the State of California.

#### 2 ACDBE GOAL METHODOLOGY FOR NON-CAR RENTAL CONCESSIONS FOR FFYS 2021-2023

Based on historical data, the Airport annually has non-car rental concession revenues greater than \$200,000. Because revenues exceed this amount, according to Part 23, the Airport must establish a goal for non-car rental ACDBE participation. The goal is intended to cover the three (3) year period for Federal Fiscal Years (FFYs) 2021-2023. The following subsections outline the methodology used to determine the goal for non-car rental ACDBE participation.

#### 2.1 Current Non-Car Rental Concessions

Currently the Airport has contracts with forty-nine (49) non-car rental concessionaires. These include retail and food & beverage. The concessionaire categories are listed below in Table 1 with fiscal year gross receipts. The Airport's current gross receipts for non-car rental concessionaires exceeds \$200,000 as shown in Table 1 below.

lable 1	
	Gross Receipts for
Non-Car Rental Concessionaire	FFY 2019
PGC (Pacific Gateway Concessions)	\$27,210,435
Host (Food and Beverage)	\$23,302,449
AMS-SJC Joint Venture with JR Lester	\$15,640,548
WDFG NA (World Duty Free Goods) Host Retail	\$10,698,450
PRI Provenzano Resources	\$1,999,916
Airport Mailers	\$14,987
Alclear	\$9,734,377
ALD Development Corp	\$5,654,211
Canteen Vending (Drop Water)	\$12,727
Clear Channel Advertising	\$5,133,917
Certified Folder	\$64,065
NewZoom	\$23,913
ReadyCARD	\$20,135

Table 1

Non-Car Rental Concessionaire	Gross Receipts for FFY 2019
Smarte Carte-Luggage Carts	\$295,563
Smarte Carte-Massage Chairs	\$186,303
OpticWash	\$27,208
Bank of America	\$324,661
Tamalpias	\$17,634
Total	\$100,361,499

Source: Norman Y. Mineta San Jose International Airport Accounting

#### 2.1 Step 1: Determination of the Base Figure

To establish the Base Figure of the relative availability of ACDBEs to all comparable firms (ACDBEs and non-ACDBEs) available to bid or propose on concessions, the Airport followed one of the five prescribed federal goalsetting methodologies in accordance with the 49 CFR Part 23 regulations. This was accomplished by accessing the California Unified Certification Directory of Certified ACDBE Firms and the 2017 U.S. Census Bureau County Business Patterns Database. Comparisons were made within the Airport market area and by the specified industries and types of businesses identified in Table 2.

Table 2 represents the projected gross receipts for each concessionaire type for Federal Fiscal Years 2021-2023. Table 2 also shows the concessionaire type weighting. This percentage is the amount of each concessionaire type divided by the total projected gross receipts for FFY 2021-2023.

Concessionaire Type	NAICS Codes	Projection of Gross Receipts for FFY 2021-2023	% by Concessionaire Type
News dealers and newsstands	451212	\$21,710,565	16.3%
Gift, novelty, and souvenir stores	453220	\$6,203,019	4.7%
Vending machine operators	454210	\$2,610,322	2.0%
Other airport operations	488119	\$255,166	0.2%
Other support activities for air transportation	488190	\$12,934,956	9.7%
Financial transactions processing, reserve, and clearinghouse activities	522320	\$25,480	0.0%
Portfolio management	523920	\$2,024,681	1.5%
Outdoor advertising	541850	\$13,045,946	9.8%
Other services related to advertising	541890	\$105,172	0.1%
Food service contractors	722310	\$24,675,081	18.5%
Drinking places (alcoholic beverages)	722410	\$3,525,012	2.6%
Full-service restaurants	722511	\$14,100,047	10.6%
Limited-service restaurants	722513	\$10,575,035	7.9%
Snack and nonalcoholic beverage bars	722515	\$20,836,581	15.7%
Other personal care services	812199	\$402,345	0.3%
Parking lots and garages	812930	\$16,698	0.0%
Total		\$133,046,106	100.00%

Table 2

Source: Norman Y. Mineta San Jose International Airport Accounting

To determine the base figure for the relative availability of ACDBEs within the market area, the Airport calculated the ratio of ready, willing and able ACDBE firms to all firms (ACDBEs and non-ACDBEs) located in the market area for each of the concessionaire types.

 Number of Ready, Willing, and Able ACDBEs
 X
 Concessionaire Type %
 =
 ACDBE Relative Availability

- For the numerator: California Unified Certification Program Directory of Certified ACDBE Firms
- For the denominator: 2017 U.S. Census Bureau's County Business Pattern (CBP) Database

The Base Figure resulting from this weighted calculation is shown in Table 3 below.

Concessionaire Type	NAICS Code	ACDBEs <sup>1</sup>	All Firms <sup>2</sup>	ACDBE Relative Availability <sup>3</sup>	Weighting % <sup>4</sup>	Adjusted Base Figure
News dealers and newsstands	451212	14	85	16.5%	16.3%	2.7%
Gift, novelty, and souvenir stores	453220	35	2274	1.5%	4.7%	0.1%
Vending machine operators	454210	4	244	1.6%	2.0%	0.0%
Other airport operations	488119	0	184	0.0%	0.2%	0.0%
Other support activities for air transportation	488190	0	428	0.0%	9.7%	0.0%
Financial transactions processing, reserve, and clearinghouse activities	522320	0	641	0.0%	0.0%	0.0%
Portfolio management	523920	0	4536	0.0%	1.5%	0.0%
Outdoor advertising	541850	6	300	2.0%	9.8%	0.2%
Other services related to advertising	541890	4	873	0.5%	0.1%	0.0%
Food service contractors	722310	18	2418	0.7%	18.5%	0.1%
Drinking places (alcoholic beverages)	722410	9	3301	0.3%	2.6%	0.0%
Full-service restaurants	722511	20	31173	0.1%	10.6%	0.0%
Limited-service restaurants	722513	33	31903	0.1%	7.9%	0.0%
Snack and nonalcoholic beverage bars	722515	17	11114	0.2%	15.7%	0.0%
Other personal care services	812199	3	2537	0.1%	0.3%	0.0%
Parking lots and garages	812930	6	2721	0.2%	0.0%	0.0%
Total ACDBE Goal Figure		<u>.</u>			1	3.2%

Table 3

<sup>2</sup> 2017 U.S. Census Bureau County Business Pattern Database.

<sup>&</sup>lt;sup>1</sup> Total ACDBEs located in the market area from the California Unified Certification Program (CUCP) database.

<sup>&</sup>lt;sup>3</sup> Percent of Estimated Revenues by Concessionaire Type (Table 2).

<sup>&</sup>lt;sup>4</sup> Base Figure = (ACDBE/All Firms) x weighting

#### 2.2 Step 2: Adjusting the Base Figure

Upon establishing the Base Figure, the Airport reviewed and assessed other known evidence potentially impacting the relative availability of ACDBEs within the market area, in accordance with prescribed narrow tailoring provisions set forth under 49 CFR Part 23.51 Step 2 ACDBE Goal Adjustment guidelines.

#### Historical Non-Car Rental ACDBE Participation

Past ACDBE participation attainment provides demonstratable evidence of ACDBE availability and capacity to perform on the Airport's non-car rental concessions. Table 4 shows the ACDBE participation achieved on non-car rental concessionaires for the last three (3) federal fiscal years.

	Table 4		
	Non-Car Rental ACDBE Goals	Non-Car Rental ACDBE Participation	
FFY 17	10.57%	21.32%	
FFY 18	10.64%	14.79%	
FFY 19	10.64%	16.94%	
	ACDBE Participation E Last Three (3) Years	16.94%	

Source: Overall ACDBE Triennial Goal Methodologies for FFY 2015-2017 and FFY 2018-2020 and Uniform Reports for FFY 2017-2019.

To arrive at an overall goal, the Airport added the Step 1 ACDBE Base Figure with the Step 2 Adjustment Figure and then averaged the total.

Non-Car Rental ACDBE Base	+	Non-Car Rental Median ACDBE Participation Within the Last	÷2	=	Non-Car Rental
Figure		Three (3) Years			ACDBE Triennial Goal
(3.2%)		(16.94%)			(10.1%)

#### **Disparity Studies**

The Airport has not conducted a Disparity Study nor are they aware of any relevant studies of a similar size and location. Therefore, no adjustment was made to the base figure based on disparity study data.

### Other Considerations

The Airport is not aware of any other factors or adverse considerations that would have a material effect on ACDBE availability within the Airport marketplace or on ACDBE's ability to participate (meeting bonding, insurance and financial requirements) in the Airport's FAA-assisted contracting program. Therefore, no further consideration toward a goal adjustment was made. The Airport will continue to explore and consider all available evidence that materially would affect the opportunities for ACDBEs to form, grow, and compete in the Airport's concessionaire program.

#### 2.3 ACDBE Triennial Goal for Non-Car Rental Concessions FFY 2021-2023

The Airport Non-Car Rental ACDBE Triennial Goal for FFY 2021-2023 is 10.1%.

The Airport must project the amount of the goal that will be met with both race-conscious and race-neutral means. The Airport operates a strictly race-neutral ACDBE program and will meet all of the goal with race-neutral means, as shown below.

Non-Car Rental ACDBE Goal	10.1%
Race-Conscious Projection	0.0%
Race-Neutral Projection	10.1%

#### 2.4 Race -Neutral Measures

49 CFR Part 23 requires that airports meet the maximum feasible portion of their overall ACDBE goals utilizing race-neutral means. Race-neutral participation includes any time that an ACDBE wins a contract through customary competitive procedures. Race-conscious methods are those that are focused specifically on assisting only ACDBEs, such as establishing a contract goal of ACDBE participation. Although the airport has not achieved its non-car rental participation goals in the past, the Airport will provide greater effort in executing the following race-neutral measures to help achieve the non-car rental ACDBE goal:

- Locating and identifying ACDBEs and other small businesses who may be interested in participating as concessionaires.
- Notifying ACDBEs of concession opportunities and encouraging them to compete, when appropriate.
- When practical, structuring concession activities so as to encourage and facilitate the participation of ACDBEs.
- Ensuring that competitors for concession opportunities are informed during pre-solicitation meetings about how the Airport's ACDBE program will affect the procurement process;
- Providing technical assistance to ACDBEs in overcoming limitations, such as obtaining bonding or financing.

### ACDBE GOAL METHODOLOGY FOR CAR RENTAL CONCESSIONS FOR FFYS 2021-2023

The Airport annually has car rental concessionaire revenues greater than \$200,000. Because revenues exceed this amount, according to Part 23, the Airport must establish a goal for car rental ACDBE participation. The goal is intended to cover the three (3) year period for FFY 2021-2023. The following subsections outline the methodology used to determine the goal for non-car rental ACDBE participation.

#### 3.1 Current Car Rental Concessionaires

Current car rental concessionaires and their FFY 2019 revenues are listed in Table 5 below.

Table 5					
Concessionaire	FFY 2019	Contract	Contract		
Concessionaire	<b>Gross Revenue</b>	<b>Commencement Date</b>	<b>Termination Date</b>		
Avis Budget Car Rental, LLC	\$42,453,705	February 18, 2008	June 30, 2030		
DTG Operations, Inc.	\$13,204,117	February 19, 2008	June 30, 2030		
EAN, LLC dba Enterprise Rent a Car	\$59,984,104	February 19, 2008	June 30, 2030		
Fox Renta A Car, Inc.	\$6,420,090	February 19, 2008	June 30, 2030		
Hertz Corporation	\$39,931,391	February 19, 2008	June 30, 2030		
NOCAL Rentals, Inc. dba Payless Car	\$2,335,888	April 5, 2012	June 30, 2030		
Rental					
Sixt Rent a Car	\$7,798,591	January 31, 2013	June 30, 2030		

Table 5

Source: Norman Y. Mineta San Jose International Airport's Car Rental Concessionaires' Contractor Agreements

Since the car rental concessionaires at the Airport has annually seen average revenues in excess of \$200,000 over the past three years, the Airport is required to establish a goal of ACDBE participation for car rental concessions.

#### 3.2 Step 1: Determination of Base Figure

The methodology used to determine a base figure of car ACDBE rental participation is to obtain the number of ready, willing and able ACDBE firms that provide car rental services or provide goods and services to car rental concessionaires and dividing that number by the total number of ready, willing and able firms in the market area. For the purpose of determining this goal, the market area is considered to be the State of California as car rental firms generally operate on a regional basis, shifting cars and resources among a region as needs dictate.

Table 6 below details the types of firms that are expected to be able to provide car rental sales and or goods and services to the Airport.

Type of Service	NAICS Code	ACDBE Firms	All Firms
Automotive body, paint, and interior repair	811121	1	4,220
and maintenance			
Automotive exhaust system repair	811112	0	202
Automotive glass replacement shops	811122	0	607
Automotive oil change and lubrication shops	811191	1	715
Automotive parts and accessories stores	441310	0	3,355
Car washes	811192	3	1,921
General automotive repair	811111	3	9,569
Insurance agencies and brokerages	524210	0	14,530
Motor vehicle parts (used) merchant wholesalers	423140	0	216
Motor vehicle supplies and new parts merchant wholesalers	423120	1	2,016
New car dealers	441110	0	1,940
Other miscellaneous durable goods merchant wholesalers	423990	2	1,611
Petroleum and petroleum products merchant wholesalers (except bulk stations and terminals)	424720	1	208
Tire and tube merchant wholesalers	423130	0	275
Tire dealers	441320	0	2,263
Used car dealers	441120	0	1,550
Total		12	45,198
Base Figure			0.03%

Table 6

### 3.3 Step 2: Adjusting the Base Figure

After determining the base figure of ACDBE participation, the figure may be adjusted based upon local supporting evidence such as historic participation, disparity study information, and local availability of ACDBE firms.

#### **Historical ACDBE Participation**

Table 7 below shows the historical car rental ACDBE participation obtained by the Airport for the last three (3) federal fiscal years (FFY).

	Table 7	
Federal Fiscal Year	Car Rental ACDBE Goal	Car Rental ACDBE Participation
FFY 2017	3.46%	39.96%
FFY 2018	3.46%	28.02%
FFY 2019	3.46%	19.04%

Source: Overall ACDBE Triennial Goal Methodologies for FFY 2015-2017 and FFY 2018-2020 and Uniform Reports for FFY 2017-2019.

The Airport exceeded ACDBE car rental participation with race-neutral means during the last three (3) federal fiscal years due to the high ACDBE participation of one ACDBE-certified car rental concessionaire, Santa Monica Ford. In FFY 2019, Santa Monica Ford was acquired by a non-ACDBE certified concessionaire. Therefore, their participation will no longer be counted towards the overall ACDBE goal.

The Airport evaluated the ACDBE car rental participation excluding Santa Monica Ford in Table 8 below. These figures more accurately reflect the Airport's anticipated ACDBE participation for car rental concessions and will be used to adjust the base figure.

	Table 8	
Federal Fiscal Year	Car Rental ACDBE Goal	Car Rental ACDBE Participation
FFY 2017	3.46%	0.89%
FFY 2018	3.46%	0.85%
FFY 2019	3.46%	0.85%

An adjustment to the base figure was made based on historical car rental ACDBE participation, excluding Santa Monica Ford, as shown below.

To arrive at an adjusted base figure, the airport added our Step 1 ACDBE Base Figure with our Step 2 Adjustment Figure (the median ACDBE participation) and divided by two (2) to get the average.

Car Rental ACDBE Base Figure	<ul> <li>Car Rental Median ACDBE</li> <li>+ Participation Within the Last Three (3) Years</li> </ul>	÷2	=	Car Rental ACDBE Triennial Goal
(0.03%)	(0.85%)			(0.40%)



#### **Disparity Studies**

The Airport has not conducted a Disparity Study nor are they aware of any relevant studies of a similar size and location. Therefore, no adjustment was made to the base figure based on disparity study data.

#### **Other Considerations**

The Airport is not aware of any other factors or adverse considerations that would have a material effect on ACDBE availability within the Airport marketplace or on ACDBE's ability to participate (meeting bonding, insurance and financial requirements) in the Airport's FAA-assisted contracting program. Therefore, no further consideration toward a goal adjustment was made. The Airport will continue to explore and consider all available evidence that materially would affect the opportunities for ACDBEs to form, grow, and compete in the Airport's concessionaire program.

#### 3.4 ACDBE TRIENNIAL GOAL FOR CAR RENTAL CONCESSIONS FFY 2021-2023

In accordance with the requirements of 49 CFR Part23, the Airport has established a Car Rental ACDBE Triennial Goal for FFY 2021-2023 of 0.4%.

The Airport must project the amount of the goal that will met with both race-conscious and race-neutral means. As the Airport has exceeded car-rental ACDBE goals in the past, it expects to meet the triennial goal with race-neutral means. Further, the Airport operates a strictly race-neutral ACDBE program all will meet all of the goal with race-neutral means, as shown below.

Car Rental ACDBE Goal	0.4%
Race-Conscious Projection	0.0%
Race-Neutral Projection	0.4%

#### 3.5 Race - Neutral Measures

49 CFR Part 23 requires that airports meet the maximum feasible portion of their overall ACDBE goals utilizing race-neutral means. Race-neutral participation includes any time that an ACDBE wins a contract through customary competitive procedures. Race-conscious methods are those that are focused specifically on assisting only ACDBEs, such as establishing a contract goal of ACDBE participation. The airport expects to solely utilize race neutral methods to achieve its car rental participation goals and does not expect to establish contract goals to achieve this goal. The underlying reason for the use of race-neutral means to achieve the goal is the market availability of ACDBE firms in the Airport's market area.

Some race-neutral methods the airport will utilize are listed below:

- Locating and identifying ACDBEs and other small businesses who may be interested in participating as concessionaires.
- Notifying ACDBEs of concession opportunities and encouraging them to compete, when appropriate.
- When practical, structuring concession activities so as to encourage and facilitate the participation of ACDBEs.
- Providing technical assistance to ACDBEs in overcoming limitations, such as obtaining bonding or financing.



#### 4 PUBLIC PARTICIPATION

A Public Notice was issued on the Airport website (Attachment 1), publishing the Draft Proposed FAA Overall ACDBE Goal-Setting Methodology for FFY 2021-2023. The notice informed the public that the proposed goal and rationale were available for inspection at the Airport's principal office during business hours for 30 days following the date of the Public Notice, and that the Airport would accept comments on the goal analysis for 30 days from the date of the Public Notice.

In accordance with Public Participation Regulatory Requirements of Title 49 CFR Part 26, minority, women, local business associations, and community organizations within the market area were contacted and provided an opportunity to review the triennial goal analysis and provide input. The Airport reached out to eleven (11) local minority, women, and community business organizations to provide them information on the Airport's ACDBE program and specifically the Draft Proposed FTA Overall ACDBE Goal-Setting Methodology for FFY 2021-2023 and to solicit their comments. Each organization was contacted multiple times by both telephone and email (Attachment 2). The summary of all contact made in an attempt to receive input as part of this process can be found in Attachment 3. The Airport hosted a webinar for public comment and showed a presentation outlining the methodology (Attachment 4) and six (6) people participated.

The following four (4) questions were asked during the webinar with the provided responses:

**Question**: For non-car rental concessions, based on prior years' attainment, shouldn't there be a higher goal?

**Response**: The ACDBE goal is based on the type of concessions at the airport, the projected gross receipts, and the relative availability of ACDBE in the market area in accordance with 49 CFR Part 26. Using only past participation to set the triennial ACDBE goal for non-car rental concessions fails to take into account the actual concessionaires and the amount of gross receipts they anticipate.

Question: How is the airport accounting for the downturn with COVID-19 in the goal?

**Response**: It is difficult to anticipate how COVID-10 will impact the air travel during the triennial period and thus how airport concessions will be impacted as well. The Airport has adjusted the anticipated gross revenues for the triennial period to account for this downturn. The Airport may revise the ACDBE goal methodology during the triennial period if additional information warrants a change.

**Question**: Are the number of ACDBE number that are identified only certified ACDBEs or does it also include potential ACDBEs?

Response: Only CUCP certified ACDBE firms are included in the goal calculation.

Question: What is the ACDBE calculation based on?

**Response**: The ACDBE goal calculation is based on the relative availability of ACDBE in the Airport market area. The amount of weighting for each NAICS code is based on the projected gross receipts for each existing concessionaire.

#### ATTACHMENT 1: WEBSITE NOTIFICATION

Home / Standards and Guidelines / Airport Concessions Disadvantaged Business Enterprise Program (ACDBE)

# Airport Concessions Disadvantaged Business Enterprise Program (ACDBE)

The Norman Y. Mineta San José International Airport is committed to a Program for the participation of Airport Concession Disadvantaged Business Enterprises (ACDBEs) in airport concession-related contracting opportunities in accordance with U.S. Department of Transportation, 49 Code of Federal Regulations Part 23.

It is the policy of the City of San José (City) to ensure non-discrimination on the basis of race, color, sex, or national origin in the award and administration of its concession-related contracts. It is the intention of the City to create a level playing field on which ACDBEs can compete fairly for contracting opportunities related to the City's concession activities.

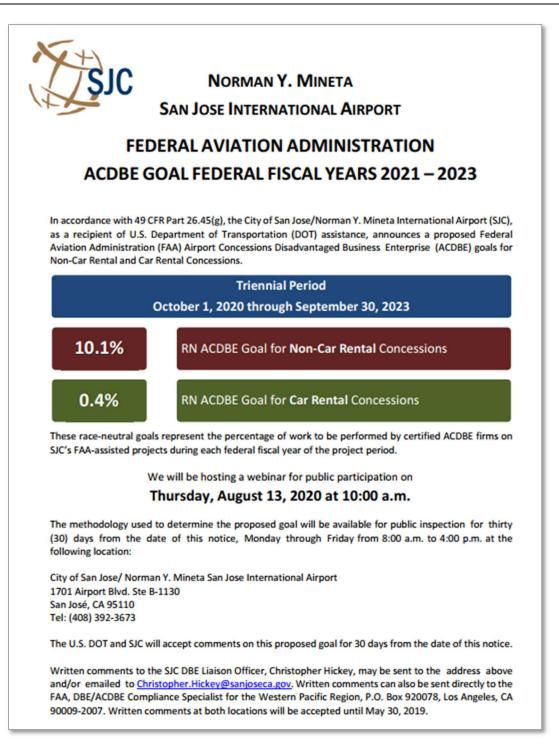
- Norman Y. Mineta San José Int'l Airport FFY 2015-2017 ACDBE Plan
- Norman Y, Mineta San José Int'I Airport FFY 2018-2020 ACDBE Plan

Notice: FAA Proposed ACDBE Goal

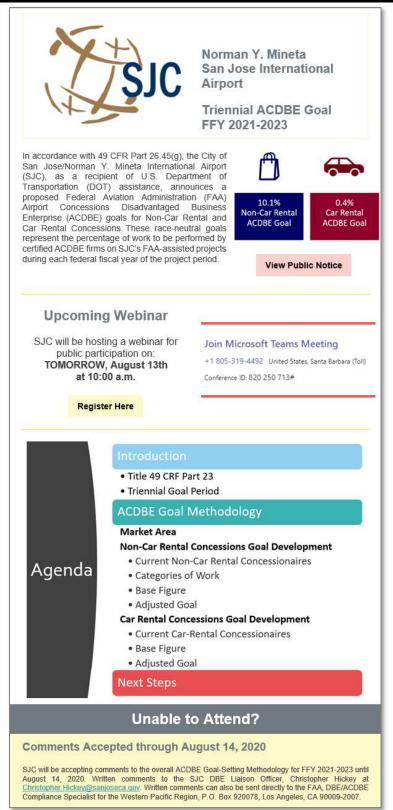
Posted July, 13 2020

Federal Aviation Administration (FAA) Airport Concessions Disadvantaged Business Enterprise (ACDBE) Project Goal Federal Fiscal Years 2021-2023

Public Participation Webinar scheduled for August 13th, 2020 at 10:00 am PST



#### ATTACHMENT 2: SAMPLE E-BLAST



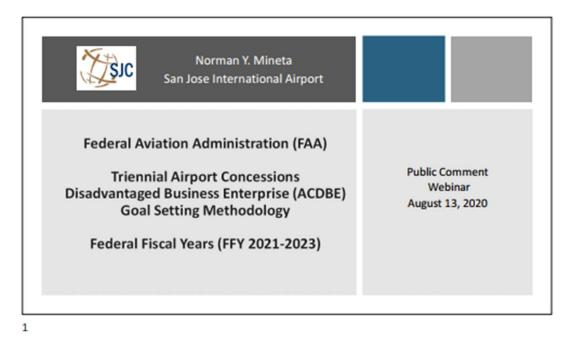
## ATTACHMENT 3: CONSULTATIVE PROCESS SUMMARY

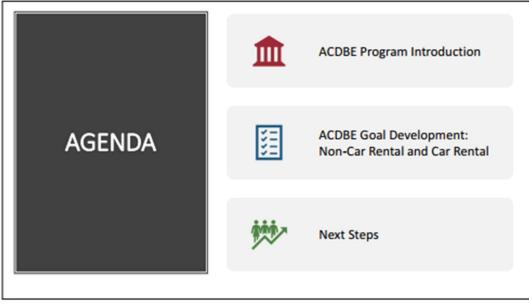
Organization	Contact Efforts	Comments
Building & Construction Trades Council 408-265-7643 Josué Garcia josue@scbtc.org Norene Sakazaki, Office Manager norene@scbtc.org david@scbtc.org Chinese American Chamber of	<ul> <li>Sent e-blasts on 7/15/20, 7/21/20, 7/23/20, 7/28/20, 7/30/20, 8/4/20, 8/6/20, 8/10/20, and 8/12/20</li> <li>7/29 called and spoke with Norene. Notified her that an email was sent with information regarding the ACDBE Triennial Goal Methodology for FFY 21-23. Sent email with requested information for review with Executive Director.</li> <li>8/7 left voicemail message.</li> <li>Sent e-blasts on 7/15/20, 7/21/20, 7/23/20, 7/28/20,</li> </ul>	None received None
Commerce Santa Clara Valley 408-615-7300 cacc_sc@yahoo.com www.cacc-sc.org	<ul> <li>7/30/20, 8/4/20, 8/6/20, 8/10/20, and 8/12/20</li> <li>7/29 attempted to call organization; number disconnected.</li> </ul>	received
Filipino American Chamber of Commerce of Silicon Valley 408-283-0833 info@filamchamber.org	<ul> <li>Sent e-blasts on 7/15/20, 7/21/20, 7/23/20, 7/28/20, 7/30/20, 8/4/20, 8/6/20, 8/10/20, and 8/12/20</li> <li>7/29 called and left voicemail notifying them of the public consultative process for the ACDBE Triennial Goal Methodology for FFY 2021-2023 as well as providing contact information for follow-up questions and comments. 8/7 left voicemail message.</li> </ul>	None received
Hispanic Chamber of Alameda County 415-572-3568 <del>510-536-4477</del> info@achcc.org www.hccac.com	<ul> <li>Sent e-blasts on 7/15/20, 7/21/20, 7/23/20, 7/28/20, 7/30/20, 8/4/20, 8/6/20, 8/10/20, and 8/12/20</li> <li>7/29 called and left voicemail notifying them of the public consultative process for the ACDBE Triennial Goal Methodology for FFY 2021-2023 as well as providing contact information for follow-up questions and comments.</li> <li>8/7 left voicemail message.</li> </ul>	None received
Hispanic Chamber of Commerce Silicon Valley 408-248-4800 Dennis King dennisk@hccsv.org connie@sbdchc.org http://www.hccsv.com/staff.asp	<ul> <li>Sent e-blasts on 7/15/20, 7/21/20, 7/23/20, 7/28/20, 7/30/20, 8/4/20, 8/6/20, 8/10/20, and 8/12/20</li> <li>7/29 called and spoke with Connie at the chamber. Connie stated that their priority is focusing on assisting small business in the area as many are being impacted by COVID-19. SJC notified Connie of the email for reference. 8/11 left voicemail message.</li> </ul>	None received
Silicon Valley Minority Business Consortium 408-660-9171 Walter Wilson walter@minoritybusinessconsortium.c om	<ul> <li>Sent e-blasts on 7/15/20, 7/21/20, 7/23/20, 7/28/20, 7/30/20, 8/4/20, 8/6/20, 8/10/20, and 8/12/20</li> <li>7/29 called and left voicemail notifying them of the public consultative process for the ACDBE Triennial Goal Methodology for FFY 2021-2023 as well as providing contact information for follow-up questions and comments. 8/7 left voicemail message.</li> </ul>	None received



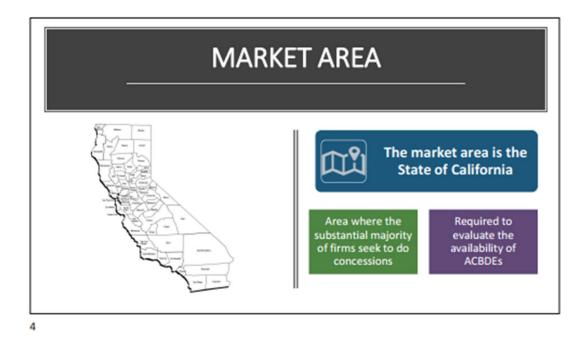
Organization	Contact Efforts	Comments
San Jose MBDA Business Center 408-998-8058 x 139 Paula Tran Raymond Au Yeong Tony Tang ptran@sanjosembdacenter.com; rauyeong@sanjosembdacenter.com ttang@sanjosembdacenter.com mbda.gov/businesscenters/sanjose	<ul> <li>Sent e-blasts on 7/15/20, 7/21/20, 7/23/20, 7/28/20, 7/30/20, 8/4/20, 8/6/20, 8/10/20, and 8/12/20</li> <li>7/29 called and left voicemail notifying them of the public consultative process for the ACDBE Triennial Goal Methodology for FFY 2021-2023 as well as providing contact information for follow-up questions and comments.</li> <li>8/7 left voicemail message.</li> </ul>	None received
National Association of Women Business Owners Silicon Valley 408-657-7190 info@nawbo-sv.org	<ul> <li>Sent e-blasts on 7/15/20, 7/21/20, 7/23/20, 7/28/20, 7/30/20, 8/4/20, 8/6/20, 8/10/20, and 8/12/20</li> <li>7/29 called and left voicemail notifying them of the public consultative process for the ACDBE Triennial Goal Methodology for FFY 2021-2023 as well as providing contact information for follow-up questions and comments.</li> <li>8/7 left voicemail message.</li> </ul>	None received
Oakland African American Chamber of Commerce 510-268-1600 communityengagement@oaacc.org office@oaacc.org http://www.oakaacc.org/	<ul> <li>Sent e-blasts on 7/15/20, 7/21/20, 7/23/20, 7/28/20, 7/30/20, 8/4/20, 8/6/20, 8/10/20, and 8/12/20</li> <li>7/29 attempted call; however, call could not be completed</li> </ul>	None received
Silicon Valley Vietnamese American Chamber of Commerce 408-673-7181 408-658-7785 Nancy Kieu Nga Avila info@svvacoc.org knavila@svvacoc.org http://www.svvacoc.org/	<ul> <li>Sent e-blasts on 7/15/20, 7/21/20, 7/23/20, 7/28/20, 7/30/20, 8/4/20, 8/6/20, 8/10/20, and 8/12/20</li> <li>7/29 called and left voicemail notifying them of the public consultative process for the ACDBE Triennial Goal Methodology for FFY 2021-2023 as well as providing contact information for follow-up questions and comments.</li> <li>8/7 left voicemail message.</li> </ul>	None received
The Silicon Valley Black Chamber of Commerce 408-288-8806 Carl Davis pres@blackchamber.com www.blackchamber.com	<ul> <li>Sent e-blasts on 7/15/20, 7/21/20, 7/23/20, 7/28/20, 7/30/20, 8/4/20, 8/6/20, 8/10/20, and 8/12/20</li> <li>7/29 called and left voicemail notifying them of the public consultative process for the ACDBE Triennial Goal Methodology for FFY 2021-2023 as well as providing contact information for follow-up questions and comments.</li> <li>8/7 left voicemail message.</li> </ul>	None received

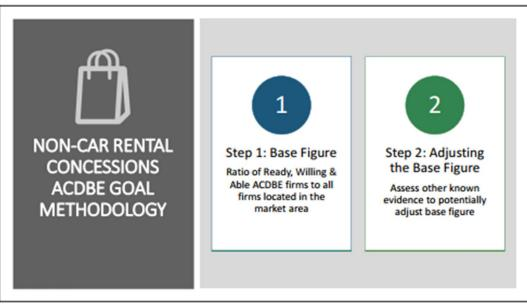
## ATTACHMENT 4: WEBINAR PRESENTATION







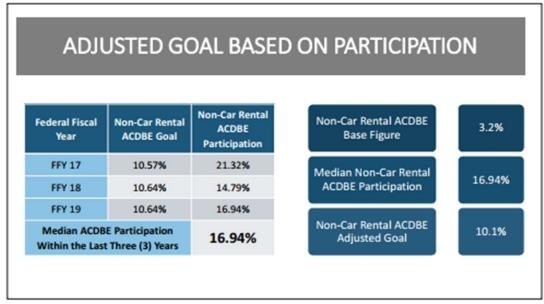





	Non-Car Rental Concessionaire	FFY 2019
	Airport Mailers	\$14,987
	Alclear	\$9,734,377
	ALD Development Corp	\$5,654,211
	AMS-SJC Joint Venture with JR Lester	\$15,640,548
	Bank of America	\$324,661
	Canteen Vending (Drop Water)	\$12,727
CAR RENTAL	Certified Folder	\$64,065
SSIONAIRE	Clear Channel Advertising	\$5,133,917
and the set of the set	Host Food and Beverage	\$23,302,449
RECEIPTS	NewZoom	\$23,913
	OpticWash	\$27,208
	Pacific Gateway Concessions	\$27,210,435
	PRI Provenzano Resources	\$1,999,916
	ReadyCARD	\$20,135
	Smarte Carte-Luggage Carts	\$295,563
	Smarte Carte-Massage Chairs	\$186,303
	Tamalpias	\$17,634
	World Duty Free Goods NA Host Retail	\$10,698,450
	TOTAL	\$100,361,499

	Concession Type	Projected Gross Receipt FFY 2021-2023	Concession % by Type
	Drinking places (alcoholic beverages) (722410)	\$3,525,012	2.60%
	Financial transactions processing, reserve, and clearinghouse activities (522320)	\$25,480	0.00%
	Food service contractors (722310)	\$24,675,081	18.50%
	Full-service restaurants (722511)	\$14,100,047	10.60%
NON-CAR RENTAL	Gift, novelty, and souvenir stores (453220)	\$6,203,019	4.70%
CONCESSIONAIRE	Limited-service restaurants (722513)	\$10,575,035	7.90%
	News dealers and newsstands (451212)	\$21,710,565	16.30%
CATEGORIZATION	Other airport operations (488119)	\$255,166	0.20%
OF WORK	Other personal care services (812199)	\$402,345	0.30%
	Other services related to advertising (541890)	\$105,172	0.10%
	Other support activities for air transportation (488190)	\$12,934,956	9.70%
	Outdoor advertising (541850)	\$13,045,946	9.80%
	Parking lots and garages (812930)	\$16,698	0.00%
	Portfolio management (523920)	\$2,024,681	1.50%
	Snack and nonalcoholic beverage bars (722515)	\$20,836,581	15.70%
	Vending machine operators (454210)	\$2,610,322	2.00%
	Total	\$133,046,106	100.00%

Σ Number of Ready, Willing, and Able ACD Number of All Available Firms	— x	Veighting Type %	Base Fi		
Concessionaire Type	ACDBEs	All Firms	ACDBE Relative Availability	NAICS %	ACDBE Base Figure
Drinking places (alcoholic beverages) (722410)	9	3,301	0.30%	2.60%	0.00%
Financial transactions processing, reserve, and clearinghouse activities (522320)	0	641	0.00%	0.00%	0.00%
Food service contractors (722310)	18	2,418	0.70%	18.50%	0.10%
full-service restaurants (722511)	20	31,173	0.10%	10.60%	0.00%
Gift, novelty, and souvenir stores (453220)	35	2,274	1.50%	4,70%	0.10%
limited-service restaurants (722513)	33	31,903	0.10%	7.90%	0.00%
News dealers and newsstands (451212)	14	85	16.50%	16.30%	2.70%
Other airport operations (488119)	0	184	0.00%	0.20%	0.00%
Other personal care services (\$12199)	3	2,537	0.10%	0.30%	0.00%
Other services related to advertising (\$41890)	4	873	0.50%	0.10%	0.00%
Other support activities for air transportation (488190)	0	428	0.00%	9.70%	0.00%
Outdoor advertising (541850)	6	300	2.00%	9.80%	0.20%
Parking lots and garages (812930)	6	2,721	0.20%	0.00%	0.00%
Portfolio management (523920)	0	4,536	0.00%	1.50%	0.00%
Snack and nonalcoholic beverage bars (722515)	17	11,114	0.20%	15.70%	0.00%
Vending machine operators (454210)	4	244	1.60%	2.00%	0.00%
			ACDBE Bas	e Figure	3.2%

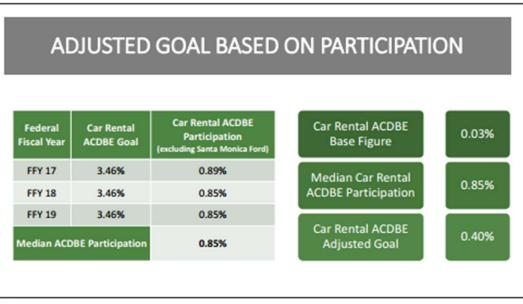






	Concessionaire Type	ACDBEs	All
<ul> <li>Number of ACDBEs</li> </ul>	Automotive body, paint, and interior repair and maintenance (\$11121)	1	4,220
	Automotive exhaust system repair (811112)	0	202
	Automotive glass replacement shops (811122)	0	607
Z Number of All Available Firms	Automotive oil change and lubrication shops (811191)	1	715
	Automotive parts and accessories stores (441310)	0	3,355
BASE FIGURE FOR CAR RENTAL CONCESSIONS	Car washes (811192)	3	1,921
	General automotive repair (811111)	3	9,569
	Insurance agencies and brokerages (524210)	0	14,530
	Motor vehicle parts (used) merchant wholesalers (423140)	0	216
	Motor vehicle supplies and new parts merchant wholesalers (423120)	1	2,016
	New car dealers (441110)	0	1,940
	Other miscellaneous durable goods merchant wholesalers (423990)	2	1,611
	Petroleum and petroleum products merchant wholesalers (except bulk stations and terminals) (424720)	1	208
	Tire and tube merchant wholesalers (423130)	0	275
	Tire dealers (441320)	0	2,263
	Used car dealers (441120)	0	1,550
	ACOBE Base Figure (12 + 45,198)	0.0	3%

Federal Fiscal Year	Car Rental ACDBE Goal	Car Rental ACDBE Participation (including Santa Monica Ford)	Santa Monica	Car Rental ACDBE Participation Adjusted (excluding Santa Monica Ford)
FFY 17	3.46%	39.96%	Ford acquired by non-ACDBE in FFY 2019	0.89%
FFY 18	3.46%	28.02%		0.85%
FFY 19	3.46%	19.04%		0.85%
	Med	ian ACDBE Participation		0.85%



FINAL DBE GOAL				
10.1% Non-Car Rental ACDBE Goal	0.4% Car Rental ACDBE Goal	Next Steps: • Accept Comments • Analyze Responses • Revise Goal, as needed • Finalize Goal • Submit Final Goal to FAA		

